(Four Great Vows, Lesson One)

四弘誓願 眾生無邊誓願度 煩惱無盡誓願斷 法門無量誓願學 佛道無上誓願成

(Four Great Vows, Lesson One)

Practice these 20 characters:

# 四, 口, 儿, 弘, 弓, ム, 折, 言, 扌, 手\*, 斤, 口, 原, 頁, 白, 小, 自, 八, 日, 目

Learn to recognize the characters and know what they mean.

Learn to write the characters one stroke at a time.

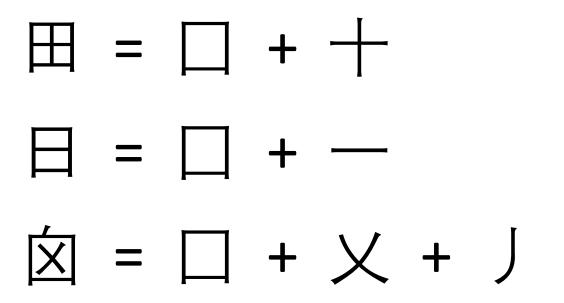
Learn how the characters are interconnected by composition and decomposition.

# 四 = 🛛 + 儿

1.2

(sì/four = wéi/circle + ér/child)

One way to "build" a new character is to take one character and put it inside another:

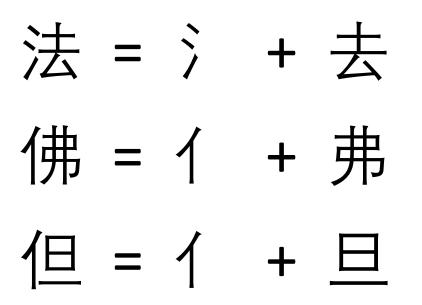


# 弘 = 弓 + ム

1.3

(hóng/great = gōng/bow + sī/secret)

Another way to build characters is to place two characters side-by side:

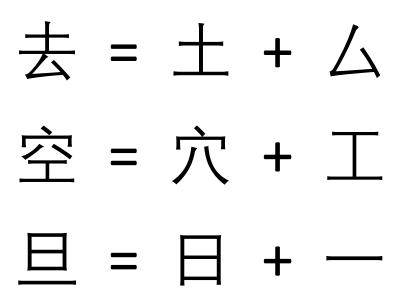


(Four Great Vows, Lesson One)



(shì/vow = zhé/break + yán/words)

A third way to build characters is to place one character on top of another:





(yuàn/desire = yuán/source + yè/page)

This is another example of a character composed of two components placed side by side.

(Four Great Vows, Lesson One)

## Recap:

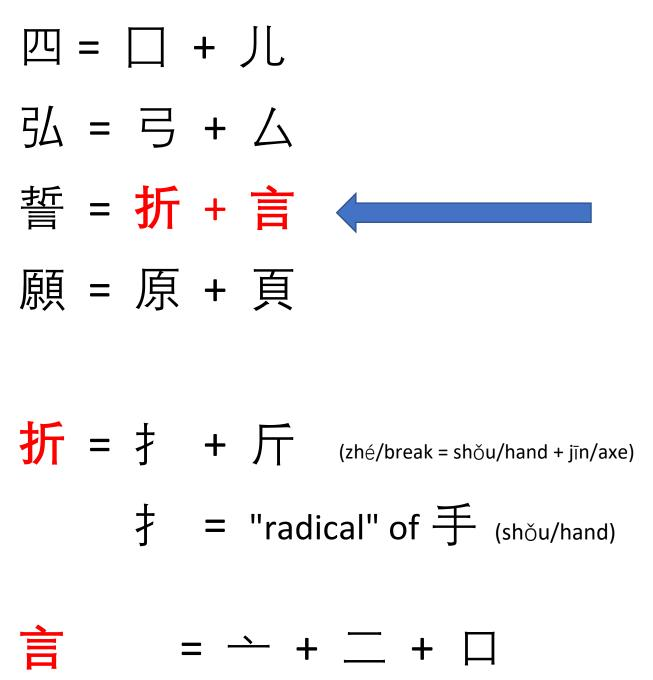
- 四 = 口 + 儿
- <u> 3 = 弓 + ム</u>
- 誓 = <mark>折 + 言</mark>
- 願 = <mark>原 + 頁</mark>

# So far that gives us 10 characters (in this lesson we'll skip 誓 & 願 for now).

# But wait, there's

more .....

Now we'll take decomposition a step further:



yán/speech = tóu/lid + èr/two + kǒu/mouth

(Four Great Vows, Lesson One)

- 四 = 🛛 + 儿
- 弘 = 弓 + ム
- 誓 = 折 + 言
- 願 = 原 + 頁

(sì/four = wéi/circle+ér/child)

(hóng/great = gōng/bow + sī/secret)

(shì/vow = zhé/break + yán/words)

(yuàn/desire = yuán/source + yè/page)

**原** = 厂 + 白 + 小

(yuán/source = hǎn/cliff + bái/white + xiǎo/small)

白 = 丿 + 日

bái/white = piě/slash + rì/sun

頁 = --+ 自 + 八

yè/page = yī/one + zì/oneself + bā/eight

zì/oneself = piě/slash + mù/eye

Notice that when characters are combined to make new characters, they get squished so that the new combination still fits into the space of a single character:

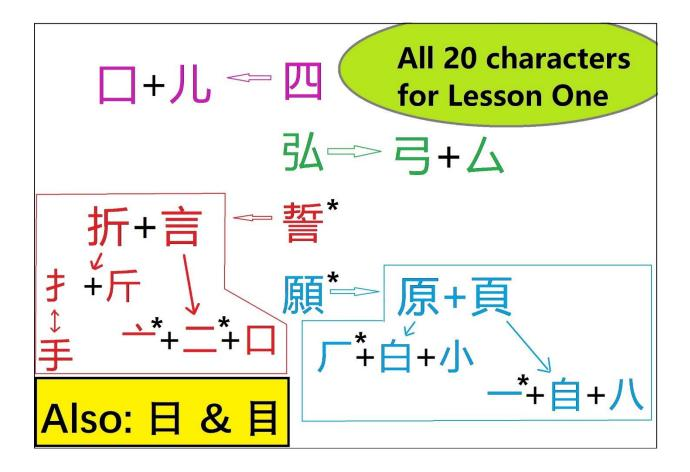
原 = 厂 + 白 + 小

(yuán/source = hăn/cliff + bái/white + xiǎo/small)

# 原 = 厂 + 白 + 小

(Four Great Vows, Lesson One)

# Now we have all 20 characters: 四, 口, 儿, 弘, 弓, ム, 折, 言, 扌, 手\*, 斤, 口, 原, 頁, 白, 小, 自, 八, 日, 目



**NOTE: characters not included:** 

誓, 願, 亠, 二, 厂, 一 (These are marked with \* in the diagram above)

**Tricky characters:** 

- 🗌 and 🏳
- 儿 and 八
- 白, 自, 日, and 目
- Notice that the radical 扌 is missing a stroke compared to 手.

# Where else might you see these characters?

## HSK1&2: 四 ロ 川 己 ム

# 四, 口, 儿, 弓, ム, 讠(言), 扌, 手, 斤, 口, 白, 小, 自, 八, 日, 目

(NOT in HSK 1 & 2: 弘, 折, 原, 頁)

### **Heart Sutra:**

# 口, 儿, 弓, ム, 言, 扌, 手, 斤, 口, 頁, 白, 小, 自, 八, 日, 目